## Atalanta (Mai 1988) 18: 385-394, Würzburg, ISSN 0171-0079

# A New Polyommatus Species from Southern Mongolia: Polyommatus aloisi spec. n.

(Lepidoptera: Lycaenidae) from ZSOLT BÁLINT

### Eingegangen am 25.11.1987

Abstract: *Polyommatus aloisi* spec. n. is described from Southern Mongolia. The new species is compared with its relatives *Polyommatus eroides* FRIV., 1835, *Polyommatus erotides* STGR., 1892 and *Polyommatus eros* OCHS., 1808.

Zusammenfassung: *Polyommatus aloisi* spec. n. wird aus der Südmongolei beschrieben. Diese wird mit den zur ihr verwandten Arten *Polyommatus eroides* FRIV., 1835, *Polyommatus erotides* STGR., 1892 und *Polyommatus eros* OCHS., 1808 verglichen.

### Introduction

Last summer four Hungarian lepidopterologists undertook a collecting trip to Mongolia. They collected about 20.000 Macrolepidoptera specimens, mostly Noctuidae. Nevertheless the material contains more than 1.000 lycaenid butterfly specimens.

I compared the newly collected butterflies with the rich Mongolian collection of the Hungarian Natural History Museum and I am convinced that there are some new Blue butterfly taxa in the collected material.

Among the Blue butterflies captured in the Gurvan Sayhan Mountains isolated by deserts and semideserts in southern Mongolia I have found four specimens of a smaller *Polyommatus* species which redembles *P. erotides* STGR., but it has a different appearance. Hitherto *P. erotides* STGR. widely distributed in Mongolia had only one known relative flying there, namely: *Polyommatus icarus fuchsi* SHELJ., 1928. I examined the species of the eros-group and I establish that the four southern Mongolian *Polyommatus* specimens represent a new, undescribed species, which will be described below.

#### Polyommatus aloisi spec. n.

Etymology. The new species is dedicated to Brother ALOIS of Taizé.

## Description.

Male, dorsal Surface (based on holotype and three paratypes): The ground colour is gleaming silver blue with a greenish shade. The veins are poorly suffused with black scales. The discoidal spot is like a fine black line on the forewing. The black marginal border is wide (1-3 mm), with black antemarginal spots in each intervenal area-end of the hind wing. (The black border is absent in one of the parytypes hind wing. It has only antemarginal spots.) The fringes are grey near the margin but white farther out.

Ventral Surface. The ground colour is brownish grey. The presence of the discal spot is variable, sometimes only on one of the wings. The discoidal spot is striking surrounded with white ring which is sharpened towards the outer margin. The postdiscal spots are black with a white ring arranged in a soft wavy line. Two distinct but very close small black spots surrounded by the same white ring are between the veins 1 and 2 of the forewing. The antemarginal markings are distinct but reduced, the submarginal orange-lunules are brownish, the greyish spots are very small. The antemarginal portion seems to be a bit lighter. The basal area of the hindwing is suffused by gleaming blue scales. The three basal spots are smaller and white ringed. The discoidal spot is present only like a fine black line, but the surrounding white ring is extensive, prominent and sharpened towards the outer margin. The postdiscal spots are smaller as on the forewing, a doubled and strongly marked spot is between the veins 1<sub>a</sub> and 1<sub>b</sub> of the hindwing. There is a prominent white area between the postdiscal spots and the submarginal marking bordered the vein 2 and vein 4. The submarginal orange lunules are darkly coloured (in the case of old specimens they are paler), the inner part is closed by fine black arrow-heads. The antemarginal portion is white, the spots are well visible. Fringes are grey.

Androconial scale: Long-shaped and expanded. The upperend is strongly pointed.

Genitalia (in dorsal view): The valva is not so strong, the apical hook is clawshaped but rounded and turned inwards (as in *icarus* ROTT., 1775). The furca is long. The labides is squat and curved, the falces is short.

Female: Unknown.

Size (length in mm of primary along costa from wing base to greatest extent): Holotype = 13.0; Allotypes (three males) = 13.5 (13.0-14.0).

Type Locality. Govi Altay, Gurvan Sayhan Mountains, valley Yulin am, 2350 m and Alyut am, 2400 m.

Geographical Ranges. The new taxon is at now only known from the type locality.

Phenology: The type specimens were collected on 24.VII. between 9 a.m. and 10 a.m. It seems that the new taxon has one brood in a year. Early stages are unknown.

Habitat: Mountanious, southern-facing talus slopes and subalpine slopes covered with low grass. Accompanying lycaenid butterfly species, *Albulina lucifera* STGR., 1867, *Lycaeides argyrognomon* BRGSTR., 1779, *Lycaeides idas* L., 1761 and *Lycaeides cleobis* BREM., 1861.

Types. Holotype &: Mongolia, Ömnögovi aimak, Govi Altay, Mts. Gurvan Sayhan uul, valley Alyut am, 2400 m, 103°55'E 43°30'N, 24.VII.1986, leg. GY. FÁBIÁN, M. HREBLAY, L. PEREGOVITS and G. RONKAY

Paratypes: 3 dd Mongolia, Ömnögovi aimak, Govi Altay, Mts. Gurvan Sayhan uul, valley Alyut am, 2400 m, 103°55'E 43°30'N, 24.VII.1986, leg. GY. FÁBIÁN, M. HREBLAY, L. PEREGOVITS and G. RONKAY (2 dd), Mongolia, Ömnögovi aimak, Govi Altay, Mts. Gurvan Sayhan uul, valley Yulin am, 2350 m, 104°03'E 43°26'N (1 d).

Deposition of Type Material: The type specimens are deposited in the Lepidoptera Collection of the Zoological Department of the Hungarian Natural History Museum, Budapest.

Specific Differences: The new species resembles *Polyommatus erotides* STGR. but it is smaller, its black border on the upperside of the wings is wider as in *P. erotides*. The undersides ground colour is brownish grey, not white as in *P. erotides*. The black patterns are larger and the submarginal orange band is more extensive in *P. erotides*. The androconial scale of *P. erotides* is roundish, not so extended as in *P. aloisi* spec. n. and the upper-end of the scale is not so strongly pointed. The apical hock of the valva of *P. erotides* is horeshoe-like. The falces of *P. erotides* is much longer, the labides is not so curved.

The European and Central Asian *Polyommatus eros* OCHS. is similar sized, but the ground colour of *P. eros* is pale shining blue without gleaming silvery shade. The black marginal border is not so wide as in the new species. The spots on the underside of *P. eros* are larger, the discal spot is biger, the submarginal orange lunules are pale, without brownish shade. The ground colour of the underside of *P. eros* is dirty grey. The genitalia is also different: the apical hook of the valva is rounded but squat in the case of eros, the labides is shorter and less curved as in *P. aloisi* spec. n.

The other, closely related species *Polyommatus eroides* FRIV. flying in the Balkans, Southern Russia, Asia Minor and in the Caucasus has gleaming sky blue ground colour and the width of the prominent black marginal border is equal, constant. The genitalia of *P. eroides* is similar to *erotides* STGR.

Taxonomic Status: From taxonomic and zoogeographic point of view the new species is situated between the Central Asian *Polyommatus erotides* STGR., 1892 and the European and Central Asian *Polyommatus eros* OCHS., 1808.


Material examined (only males): 38 ざ Polyommatus eroides FRIV.: Balkans (4 types), Macedonia (15), Mts. Rila (15), Sarepta (2), Asia Minor (2).


55 dð *Polyommatus erotides* STGR.: Krasnojarks (6), Minusinka (1), Ermolojev (1), Mongolia, Central aimak (33), Mongolia, Chövsgöl aimak (8), Mongolia, Bulgan aimak (1), Mongolia, Cojbalsan aimak (2), Mongolia, Chentej aimak (3).


# Figures

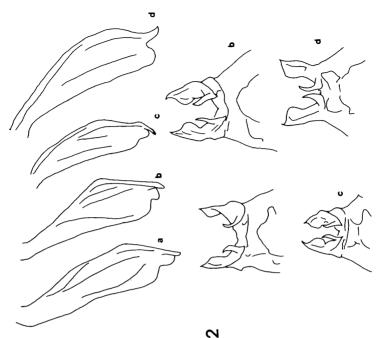
Figs. 1	1a: 1b:	Polyommatus aloisi spec. n. ೆ Holotype, upperside Polyommatus aloisi spec. n. ೆ Paratype (Yulin am)
Figs. 2	2a: 2b:	Polyommatus aloisi spec. n. ೆ Holotype, upper and underside Polyommatus aloisi spec. n. ೆ Paratype (Yulin am) upper and underside
Figs. 3	3-5 3: 4: 5:	Polyommatus taxa upper and undersides: P. aloisi spec. n. ð Paratype (Alyut am) P. aloisi spec. n. ð Paratype (Alyut am) P. erotides STGR. ð (Mongolia: Harhorin)
Figs.	6-8 6: 7: 8:	Polyommatus taxa upper and undersides: P. eroides FRIV. & (Bulgaria: Kostenec) P. erotides STGR. & (Mongolia: Tosgoni ovoo) P. eros OCHS. & (Suisse: Brelo)
Fig.	9:	Androconial scales: a) P. erotides STGR.; b) P. aloisi spec. n.
Fig.	10:	<i>Polyommatus aloisi</i> spec. n. ♂, genitalia in dorsal view (Paratype, Alyut am; gen. prep. Nr. 31 BALINT)
Fig.	11: a) b) c) d)	Valvae of some <i>Polyommatus</i> species: <i>P. eroides</i> FRIV. (gen. prep. Nr. 32 BÁLINT) <i>P. erotides</i> STGR. (gen. prep. Nr. 30 BÁLINT) <i>P. aloisi</i> spec. n. (gen. prep. Nr. 31 BÁLINT) <i>P. eros</i> OCHS. (after F. F. RUBIO) 71*
Fig.	12:	Labides and falces of some <i>Polyommatus</i> species: as in Figs. 11.
Fig.	13:	View of the locus typicus of <i>Polyommatus aloisi</i> spec. n.: The valley of Alyut am in the Gurvan Sayhan Mountains, Southern Mongolia.
Fig.	14:	Talus slope of the valley Yulin am (2400 m) in the Gurvan Sayhan Mountains, Southern Mongolia where was collected one of the type specimen of <i>P. aloisi</i> spec. n.
Fig.	15:	Geobotanical zones of Mongolia: 1) alpine zone, 2) mountainous taiga, 3) mountainous forest steppe, 4) arid steppe, 5) desertsteppe, 6) desert.

<sup>\* =</sup> RUBIO, F.F. (1976): Genitalias / Andropigios de los Ropaloceros de Alava y su entroso iberico, Parte I: Lamina 71.

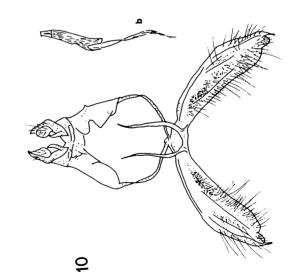









Ŧ





ი



96 dð Polyommatus eros OCHS.: Pyrenees (2), Savoie (34), Abruzzo (3), Mts. Sibillini (1), Piemont (1), Hautes Alpes (1), Alpes Maritimes (1), Tessin (3), Wallis-Engadin (17), Tirol-Carinthia (26), Dinaric Mountains (3), Thienshan (2), Aksutal (1), Kuldscha (1), Mts. Sajan (1).

#### Acknowledgements

I should like to express my gratitude to my wife ANNAMARIA KERTESZ for correcting the English manuscript, to my colleagues Dr. ESZTER ACS for the genitalia slides and to Dr. ANDRAS VOJNITS for taking the colour photos of the types and to LASZLO PEREGOVITS for the slides of the habitats.

Special thanks are due to my colleagues GYÖRGY FABIAN, MARTON HREBLAY and GABOR RONKAY for allowing me to study their collected material. The SOROS Foundation of the Hungarian Academy of Sciences provided financial support for my work.

Authors address:

ZSOLT BÁLINT Zoological Department, Hungarian Natural History Museum Baross utca 13 H-1088 Budapest Hungary

# **ZOBODAT - www.zobodat.at**

Zoologisch-Botanische Datenbank/Zoological-Botanical Database

Digitale Literatur/Digital Literature

Zeitschrift/Journal: Atalanta

Jahr/Year: 1987

Band/Volume: 18

Autor(en)/Author(s): Balint [Bálint] Zsolt

Artikel/Article: <u>A New Polyommatus Species from Southern Mongolia:</u> <u>Polyommatus aloisi spec. n. (Lepidoptera: Lycaenidae) 385-394</u>