A review of the genus *Lamprystica* MEYRICK, 1914, with the description of a new subfamily

(Lepidoptera, Agonoxenidae) by ALEXANDR L. LVOVSKY received 3.II.1996

Abstract: The genus *Lamprystica* MEYR. with 2 species from South-East Asia is reviewed. Because of its unusual features a new subfamily Lamprysticinae is described in the family Agonoxenidae.

Резюме: Ревизован род *Lamprystica* МЕҮR. с 2 видами из Юго-Вост. Азии. Признаки рода своеобразны, поэтому он выделяется в новое подсемейство Lamprysticinae в семействе Agonoxenidae.

Introduction

At first the genus *Lamprystica* MEYR. was described in the family Glyphipterigidae (MEYRICK, 1914). Later, it was considered to belong to the Oecophoridae (HEPPNER, 1982; MORIUTI, 1982; KAMEDA, 1988). The first two authors have placed it into Stathmopodini, the second one within the Depressariinae. Situation became more complicated when Stathmopodinae and Depressariinae were raised to the level of separate families (MINET, 1986; SINEV, 1992). The genus *Lamprystica* MEYR. has a rather isolated position within the Coleophoromorpha. But in my opinion the complex of features allows to put it in the family Agonoxenidae (table 1).

Table 1: Lamprystica's features prevented to put it in some taxa

Taxon Glyphipterigidae Меүвіск, 1913	Lamprystica's features Proboscis with scales. Forewings venation: R4 and R5 stalked. Male genitalia with broad and spiny gnathos plate.
Oecophorinae BRUAND, 1849	Male genitalia without uncus, and with broad and spiny gnathos plate. Female ovipositor short.
Amphisbatinae Spuler, 1910	Male genitalia without uncus. In female genitalia ductus seminalis falls into the middle part of ductus bursae.
Stathmopodidae Мечяіск, 1913	Tibiae of hind legs without tufts of long scales. Male ge- nitalia with the broad and spiny gnathos plate and without uncus. In female genitalia bursa without appendix.

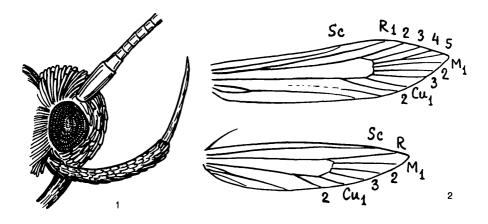
Depressariidae MEYRICK, 1883 Very narrow wings. Male genitalia absolutely without uncus and socii. Gnathos plate not double. In female genitalia ductus seminalis falls into the middle part of ductus bursae.

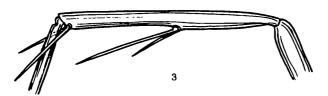
Peleopodidae Hodges, 1974 Very narrow wings. Hind wings with R and M1 not stalked. Male genitalia without bifid uncus. Gnathos plate not double. Female ovipositor short.

Hind wings with R and M1 not stalked. Male genitalia without bifid uncus and socii.

Hind wings with M1 and M2 not stalked. In male genitalia gnathos not double.

Fore wings with separate M2 and M3. Hind wings with complete set of veins. In male genitalia uncus absolutely absent.





Figs. 1-3: Lamprystica igneola STRINGER: 1 - head, 2 - wing venation, 3 - tibia of hind leg.

Blastodacnidae CLARKE, 1962 Agonoxenidae MEYRICK, 1926

Elachistidae BRUAND, 1850

DGes. zur Förderung d. Erforschung von Insektenwanderungen e.V. München, download unter www.zobodat.at

Lamprystica MEYRICK, 1914

Supplementa Entomologica 3:58.

Type species: Lamprystica purpurata MEYRICK, 1914 by monotypy.

Head (fig. 1). Antennae are 0.7 of the forewing's length, with very short cilia or without it. The scape without pecten. The proboscis is well developed, covered by scales. The maxillar palpi are rudimentary. The labial palpi are rather long, slender and recurved. Head covered with the appressed scales. Both wings are narrow. The length of fore wings is 4.3-4.5 times exceed their width. The cilia of hind wings is 1.2 times larger than their width. Wings venation (fig. 2). Legs. Hind legs with the second pair of tibial spurs placed near the middle of tibia (fig. 3). Male genitalia (figs. 4-6). Uncus and socii are absent. Gnathal plate flat, rounded or ovate

and spiny. The ventral part of rectum is somewhat sclerotized. Aedeagus is thick, with sclerotized broad collar and very long coecum.

Female genitalia (fig. 7). Ovipositor is short. Ductus seminalis falls into the middle part of ductus bursae. Corpus bursae with 1 ovate signum formed by the group of sclerotized teeth. Biology is unknown. Flight period is May and July–August.

Distribution Now the genus has only 2 species, which inhabit South-East Asia.

Key to the Species of Lamprystica MEYR.

1 (2) Forewing without 2 small yellowish spots at end of cell. Plate of gnathos rounded

L. purpurata Meyr.

2(1) Forewing with 2 small yellowish spots at end of cell. Plate of gnathos ovate.. *L. igneola* STRINGER

Lamprystica purpurata MEYRICK, 1914 (figs. 4, 5)

Type locality Taiwan (Kosempo).

Type material

Lectotype, $\vec{\sigma}$, in Germany, Eberswalde, Deutsches Entomologisches Institut.

Description

Wing expanse 14–16 mm. Antennae, head and thorax dark brown with a violet-golden metallic lustre. Labial palpi whitish-ochreous, terminal joint suffused with dark brown anteriorly. Abdomen dark fuscous. Forewings elongate, lanceolate, dark-bronzed with a violet-golden metallic lustre. Hindwings and cilia dark fuscous. Male genitalia: gnathos plate rounded, valva rather narrow, with the apex curved dorsally. Female genitalia not investigated.

Biology Flight period May and July.

Distribution

Taiwan (Formosa): Kosempo, Taihorin, Hoozan.

Material examined

J. Lectotype, Taiwan, Kosempo, VII.1911, leg. H. SAUTER.

Remarks

Wing expanse of Lectotype 15 mm. The righthind wing is missing. Lectotype has 7 labels: 1 dark red "Lectotypus" and 6 white labels with the inscriptions: "Lectotype 1965, *Lampristica purpurata* MEYR. \mathcal{S} , selected by A. DIAKONOFF"; "Kosempo, Formosa, VII.1911, H. SAUTER"; "MEYRICK det."; "F 133"; "Gen. No 5874"; "Dtsch. Entomol. Institut Berlin"

Lamprystica igneola STRINGER, 1930 (figs. 1–3, 6, 7)

Type locality Japan.

Type material In London, The Natural History Museum.

Description

Wing expanse 16–24 mm. The colour and shape of antennae, head, labial palpi, thorax, wings and abdomen are the same as in *L. purpurata* MEYR., except the 2 small yellowish spots, one under another, at the end of the cell in the forewings. Female antennae with a white part in the apical half.

Male genitalia very similar to *L. purpurata* MEYR., but the gnathos plate ovate. Female genitalia is mentioned in the genus description.

Biology

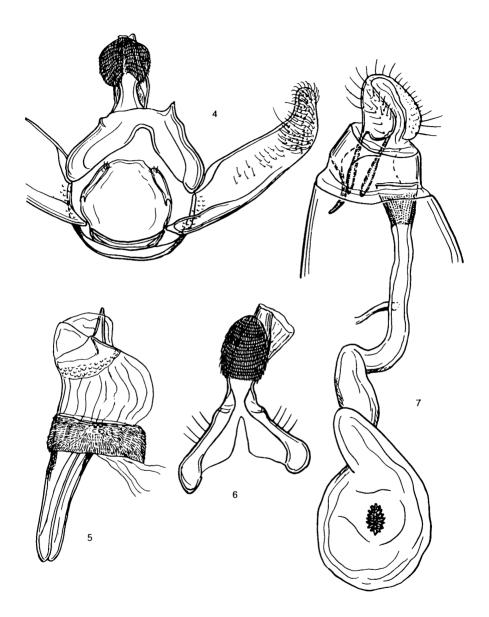
Flight period from the end of June to the end of August. In the end of July 1984 I had the opportunity to collect this species on the island Kunashir (South Kuril Islands). The moths were common on the leaves of bushes in daytime.

Distribution

Japan (Hokkaido, Honsiu, Shikoku); East China (Ichang, Chang Yang); East Russia (Island Kunashir).

Material examined

1 ♂, 1 ♀, Japan, Honsiu, Nagano, 21.VII.1979, 19.VIII.1980, leg. T. SAITO; 3 ♂♂, 1 ♀, East Russia, South Kuril Islands, Kunashir, 8.VIII.1971, leg. J∪. Kostjuk; the same locality, 4 ♀♀, 29.VII.–2.VIII.1984, leg. A. LVOVSKY; 1 ♂, 6 ♀♀, the same locality, 11.–13.VIII.1992, leg. V. Zo-LOTUHIN.



Figs. 4–7: Genitalia of *Lamprystica* MEYR.: 4 – male genitalia, 5 – aedeagus, 6 – tegumen and gnathos, 7 – female genitalia; 4, 5 – *L. purpurata* MEYR.; 6, 7 – *L. igneola* STRINGER.

Ges. zur Förderung d. Erforschung von Insektenwanderungen e.V. München, download unter www.zobodat.at

The differences between Agonoxena MEYRICK, 1921 and Lamprystica MEYRICK, 1914 rather enough to establish a new subfamily for Lamprystica MEYR.:

Lamprysticinae subfam. nov.

Type genus: Lamprystica MEYRICK, 1914

Diagnosis

The narrow wings are similar with Agonoxeninae, but they differ in venation. Lamprysticinae have the complete set of veins. In Agonoxeninae forewings with M2+M3 fully merged, the hindwings usually with M3+Cu1+Cu2 fully merged (BRADLEY, 1966). In hindwings of Lamprysticinae M1 and M2 are separate, but in Agonoxeninae they are stalked. Male genitalia of Lamprysticinae is absolutely without uncus and socii. Female genitalia with 1 signum.

Acknowledgements

I am grateful to Dr. S. YU. SINEV (Zoological Institute Russian Academy of Sciences, St.-Petersburg) for the valuable consultation and to Dr. R. GAEDIKE (Deutsches Entomologisches Institut, Eberswalde) for the loan of material. The study had financial support from GNTP of Russia (biological diversity), grant N 2.1. 120 br.

References

- BRADLEY, J. D. (1966): A comparative study of the coconut flat moth (Agonoxena argaula MEYR.) and its allies, including a new species (Lepidoptera, Agonoxenidae). – Bull. Ent. Res. 56 (3): 453–472.
- HEPPNER, J. B. (1981 [1982]): A world catalog of genera associated with the Glyphipterigidae auctorum (Lepidoptera). J. New York Ent. Soc. **89** (4): 220–294.
- KAMEDA, M. (1988): Oecophoridae of Hokkaido 1.- Yugato. 114: 133-139.
- MEYRICK, E. (1914): Pterophoridae, Tortricidae, Eucosmidae, Gelechiadae, Oecophoridae, Cosmopterygidae, Hyponomeutidae, Heliodinidae, Sesiadae, Glyphipterygidae, Plutellidae, Tineidae, Adelidae (Lep.). – Suppl. Ent., Dtsch. Ent. Mus., Berlin-Dahlem 3:45–62.
- MINET, J. (1986): Ebauche d'une classification moderne de l'ordre des Lépidoptères. Alexanor 14(7):291–313.
- MORIUTI, S. (1982): Oecophoridae. Moths of Japan, Tokyo 1:245-254.
- SINEV, S. YU. (1992): On the system and phylogeny of the Gelechioidea s. l. (Lepidoptera). Ent. Obozr. **71** (1): 143–159 (in russian).
- STRINGER, H. (1930): New species of Microlepidoptera in the collection of the British Museum. – Ann. mag. Nat. Hist., London. 6 (34): 415–422.

Address of the author

ALEXANDR L. LVOVSKY Zoological Institute, Russian Academy of Sciences Universitetskaja, 1 199 034 St.-Petersburg RUSSIA

ZOBODAT - www.zobodat.at

Zoologisch-Botanische Datenbank/Zoological-Botanical Database

Digitale Literatur/Digital Literature

Zeitschrift/Journal: Atalanta

Jahr/Year: 1996

Band/Volume: 27

Autor(en)/Author(s): Lvovsky Alexandr L.

Artikel/Article: <u>A review of the genus Lamprystica (Meyrick, 1914)</u>, with the description of a new subfamily (Lepidoptera, Agonoxenidae) 427-432